
Speaker Layout Assistance


Onkyo AV Receiver has a function that enables optimal speaker layout in order to reproduce the content producers intention.

Various installation methods are possible depending on the installation environment of your room, the speakers you have, upgrade plans.

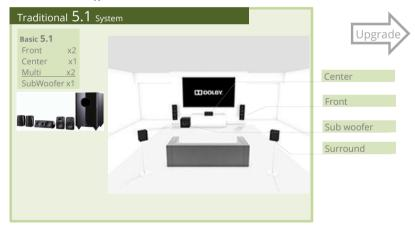
In addition to choosing the optimal system, please contact the call center if you have any questions, etc. so that you can use the perfect of function possible.

(1) Speaker Channel Basics





(2) Traditional & Progressive





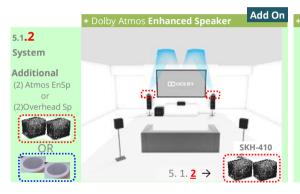
⇒ Various examples on the next page ...


(3) Choosing the number of channels of the speaker and the corresponding amplifier



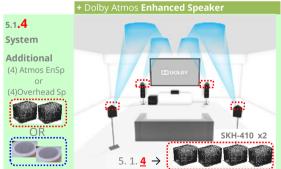
(4) Basic system, Addition, Layout example

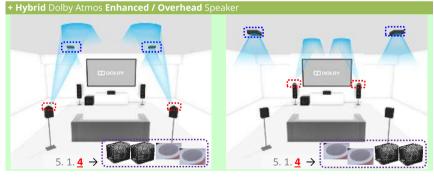


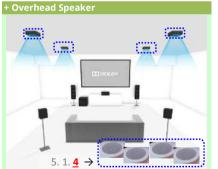














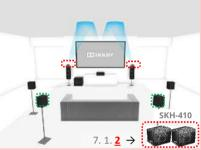
+ Dolby Atmos **Enhanced Speaker**

+ Hybrid Dolby Atmos Enhanced / Overhead Speaker

AddOn + Embedded

Overhead Speaker Embedded

7.1.2
System
Additional
(2) Atmos EnSp
or
(2)Overhead Sp
OR



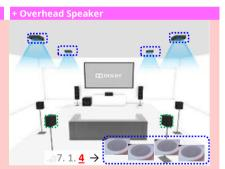
7. 1. <u>2</u> \Rightarrow

7.1.4 System Additional (4) Atmos EnSp or (4)Overhead Sp









9.1.2 System

+ Dolby Atmos Enhanced Speaker

+ Hybrid Dolby Atmos Enhanced / Overhead Speaker



